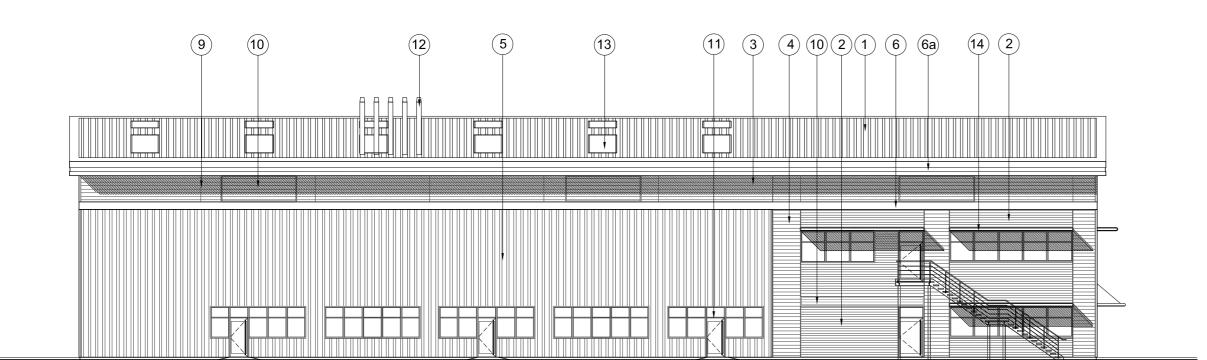


EAST ELEVATION 103

(12)(2)(10)(9)(10) (3) (4) (14) (6a) (6) (13) (9) (11) (15) (12)

1:200

SOUTH ELEVATION 103 1:200



WEST ELEVATION 103 1:200

SCHEDULE OF EXTERNAL FACING MATERIALS

(1) ROOF FULLY INSULATED TRAPEZOIDAL ROOF SYSTEM COLOUR: HPS 200 ALBATROSS LIGHT GREY

2 WALL CLADDING 1 CA 15 910 WS WALL - HORIZONTAL TRAPEZOIDAL PROFILES METAL CLADDING. TATA COLORCOAT PRISMA COLOUR: GREY ALIMINIUM (RAL 9007)

FULLY INSULATED SINUSOIDAL CLADDING PANELS LAID HORIZONTALLY (3) WALL CLADDING 2

COLOUR: METALLIC SILVER (RAL 9006)

4 WALL CLADDING 3 CA 15 910 WS WALL - HORIZONTAL TRAPEZOIDAL PROFILES METAL CLADDING, TATA COLORCOAT PRISMA COLOUR: ZEUS

(5) WALL CLADDING 4 FULLY INSULATED TRAPEZOIDAL CLADDING PANELS LAID VERTICALLY COLOUR: METALLIC SILVER(RAL 9006)

6 HORIZONTAL SECRET FIXED BULLNOSE FASCIA (PRESSED STEEL FEATURE BAND FASCIA & SOFFIT FINISH), HPS 200 ULTRA

COLOUR: ZEUS (6a) ROOF FASCIA METALLIC SILVER (RAL 9006)

(7)LOADING DOORS STUCCO FINISHED ALUMINIUM 8 PERSONNEL/ PPC STEEL

✓ FIRE EXIT DOORS COLOUR: DARK METALLIC SILVER RAL 9007

RECESSED 100mm WIDE VERTICAL JOINTS 9 JOINTS COLOUR: ORION (DARK METALLIC SILVER)

PPC TO MATCH ADJACENT CLADDING (10) LOUVRES

CURTAIN WALLING / GLAZING & GREEN TINTED SUNCOOL TOUGHENED GLASS IN POLYESTER POWDER COATED ALUMINIUM CURTAIN WALLING SYSTEM COLOUR ENTRANCE DOORS SILVER RAL 9007

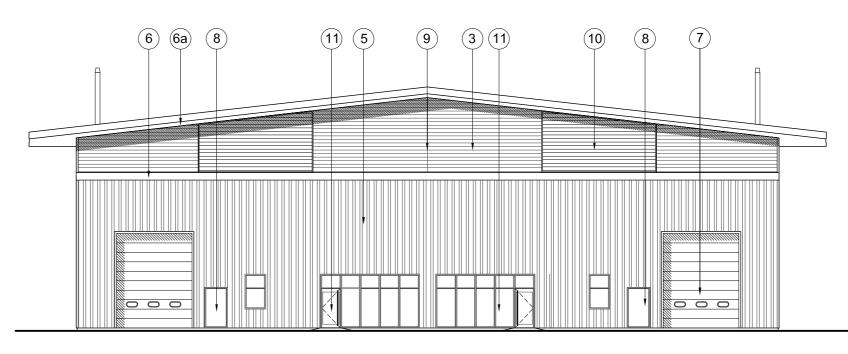
5 x 250DIA FLUES 'GROUP' AND TO TERMINATE AT 1000mm ABOVE ROOF RIDGE LINE - TAPERED (12) EXTERNAL FLUES CONE DETAIL DESIGN FOR EACH DUCT TERMINAL.

(13) ROOFLIGHTS ROOFLIGHT SYSTEM TO COMPLY WITH APPROVED DOCUMENT L2

(14) BRISE SOLEIL POWDER COATED ALUMINIUM HORIZONTAL

AEROFOIL FINS COLOUR SILVER METALLIC RAL 9006

(15) ENTRANCE CANOPY LAMINATED GLAZED



NORTH ELEVATION 103 1:200

NOTES: SUBJECT TO STATUTORY CONSENTS

BASED ON SURVEY BY GREENHATCH, REF: DRAWING NO. 14924 PLOT 62-67 REV. 0, MARCH 2015

BASED ON OS MAP REPRODUCED BY PERMISSION OF CONTROLLER OF HM STATIONARY OFFICE (c) CROWN


COPYRIGHT RESERVED

DO NOT USE ELECTRONIC VERSIONS OF THIS DRAWING TO DETERMINE DIMENSIONS UNLESS SPECIFICALLY AUTHORISED BY MICHAEL SPARKS ASSOCIATES

IF USING AN ELECTRONIC VERSION OF THIS DRAWING FIGURED DIMENSIONS TAKE PRECEDENCE AND NOTIFY MICHAEL SPARKS ASSOCIATES OF ANY DISCREPANCIES



$\overline{}$	DATE	NOTE	DRAW	снск
-	29.07.2015	DRAFT	AL	SD
-	04.08.2015	FIRST ISSUE	AL	SD
Α	07.08.2015	INCREASED NUMBER OF LOUVER	AL	SD
В	10.08.2015	NORTH ELEVATION AMENDED	AL	SD



This page is intentionally left blank